KOMATSU

Simulator



Hydraulic Excavator for Construction and Quarry

KCS600 Series

Simulator consoles Full-motion seat type

KCS60 Series

Simulator consoles Compact type

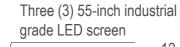
Simulator

Flexibility and adaptability to maximize your investment.

KCS600 series

Full motion seat type

Dynamic Motion, **Realistic** Experience









12 in. multi-touch panel display

This touch screen displays offers a versatile and interactive user experience. With its responsive touch functionality, users can effortlessly navigate between different configurations and setups.

Multi-language support

Users can select their preferred language from a list of available options. This feature enables content and user interfaces to be displayed in the chosen language, making it easier for individuals who are more comfortable in languages other than the default or primary language.

Full-motion seat

Capable of replicating movements and vibrations to simulate real-world scenarios, enhancing user engagement and immersion

Simulator consoles

Equipped with OEM pedals, standard switches and controls, it offers seamless flexibility to switch to another machine class whenever needed.



KCS60 series Compact type

Space and distance matters

Computer unit

Compact yet packed with a powerful processor to retain simulation experience without compromising learning results.

LCD monitor

We give you the flexibility to use what is available. The graphic card supports full HD 1080p resolution display.

Non-slip foot controls

Slip-resistant mat which creates positive surface traction reducing risk of slipping.

OEM switches and controls

Installed with OEM standard switches and controls retaining the same real feel with the actual machine. Extra slots on 600 series are provided to keep you moving with the future.

Sturdy case

Conduct training classes and practice with ease where distance and space needs to be considered. Comes in three cases.



Simulator

2-in-1 simulator

PC210 for construction simulation PC950 for quarry simulation

Scenarios

16 total scenarios in a realistic simulated environment

Operator Errors

37 common operation mistakes

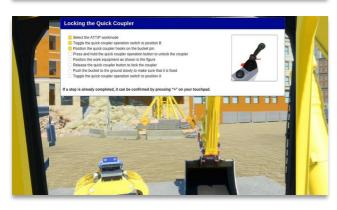
6 unexpected faults or events

Basics come first

- · Safe training environment
- Train and prepare new and experienced operators
- · Machine controls familiarization
- · Step by step guidance
- · Response to emergencies and faults
- · Realistic hands-on experience
- · Real-time feedback





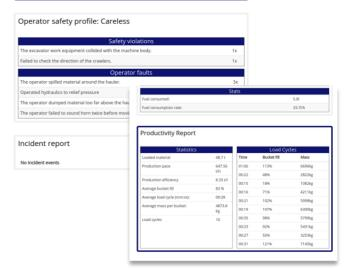


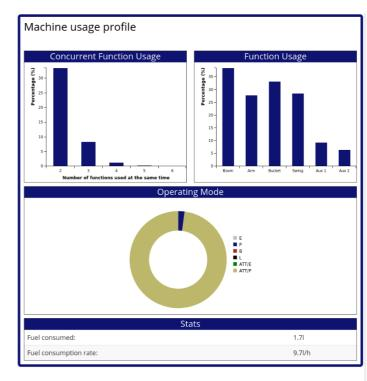
Self-paced and guided learning anytime, anywhere.

Track and review performance

- · Review operator's performance
- · Easy to use tracking dashboard
- · Each operator tracked for safety, productivity and utilization
- · Safe operation emphasized







Realistic training experience that

improves safety and efficiency

Training courses





Basic Controls and Operation

Fully guided scenario to familiarize basic wheel loader controls and its functions.

Bench Loading Scenarios

Run a full production cycle focusing on production target while focusing on safety and efficient operation for PC210 and PC950.







Quick Coupler Operation

Perform multiple tasks through quick attachment changes

Emergency Scenarios

Realistic training for safety and preparedness needed for emergency situation



Attachment Features

The simulator covers conventional operation as well as advance features such as: quick coupler, tilt rotator, grapple, and other attachments.

Responding to Emergencies and Unwanted Events

Operate through a real site with random simulated events. Instructions on how to rectify each emergency event are given in a fully guided scenario.



Engine Coolant Overheating



Machine fire situation



Bench collapse event



Hydraulic oil burst

Overview of operator errors

Safety critical

Bucket collided with the vessel, Machine rolled over, Attachment collided with the machine body. Avoid excessive steering on a slope, Travelling in High-speed mode on uneven rocky ground.

Equipment damage

Digging with the dropping force of the bucket, Use of hydraulic relief while digging, Digging with travel force, Digging at stroke end of hydraulic cylinder

Operation Procedure Errors

Invalid start-up procedure sequence, Invalid shutdown procedure sequence, Operator did not check the direction of the crawlers, Operator's seatbelt was not fastened while the machine was in motion.

New Simulator Features

Team Training

Collaborative Learning

Explore the benefits of collaborative learning with Team Training, a multiplayer feature enabling operators of two simulators to seamlessly collaborate within the same environment.

Enhanced teamwork skills

While one operator practices loading techniques with the Hydraulic Excavator or Wheel Loader module, their counterpart can simultaneously hone their skills with the Rigid Truck module in real-time. This dynamic approach fosters enhanced coordination and communication between operators, optimizing training outcomes and preparing teams for real-world scenarios.



TOMAYSU

Instructor Station

Instructor Control Suite

Introducing the Teacher Interface, an all-encompassing toolset poised to redefine the instructor's role. It combines the 3D Scenario view and Settings panel, offering instructors unparalleled mastery over the learning environment. With capabilities to initiate Events and oversee Weather conditions, instructors seamlessly traverse the immersive 3D Scenario view, employing user-friendly toolbar buttons and input devices to manipulate viewpoints and orchestrate scenes effortlessly.

Teacher Camera feature

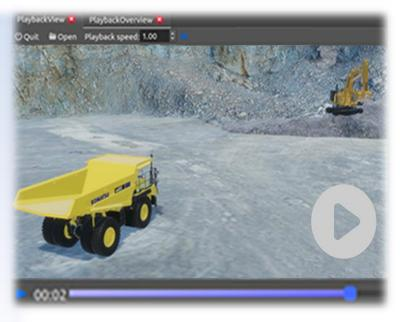
Discover the Teacher Camera, offering both automatic and freeflying modes for instructors to tailor their perspective, ensuring optimal instruction. With essential toolbar functionalities like video recording, visibility masks, and overlay toggles, customization is seamless, empowering instructors to enhance the learning experience effortlessly.

Replay Module Efficient Session Capturing

Our recording feature, crafted to enhance teaching efficacy and simplify content evaluation processes, seamlessly captures sessions, preserving every instructional detail for future reference. Within our Playback interface, users find an array of tools, including the Recording Selection panel and the Information panel, which neatly organizes recordings by date and allows for the marking of favorites, ensuring swift access.

Enhancement Replay Features

Transitioning to the Replay Module, users are equipped with a dynamic toolbar offering essential functions such as playback speed adjustment, camera selection, and screenshot capture. The Timeline bar facilitates precise playback control, allowing users to jump to specific moments within recordings effortlessly.



Simulator

Specifications

Simu	lator

Model	KCS600 Series
Operating temperature	10 °C to 35 °C (50 °F to 77 °F)
Operating humidity	20% to 80%, non-condensing
Storage temperature	-20 °C to 45 °C (-4 °F to 113 °F)
Storage humidity	5% to 95%, non-condensing
Computer	
Operating vibration	0.26 G at 5-350 Hz for 2 minutes
Storage vibration	1.54 Grms random vibration at 10-250 Hz for 15 minutes
Operating shock	1 shock pulse of 41 G for up to 2 ms
Storage shock	6 shock pulses of 71 G for up to 2 ms
Operating altitude	-16m to 3,048m (-50 ft. to 10,000 ft.)
Storage altitude	-16m to 10,600m (-50 ft. to 35,000 ft.)
Maximum humidity gradient	10% per hour, operational and non-operational conditions
Power supply	
Configuration	Single-phase
Voltage rating	115V AC, 50/60Hz, 20A 230V AC, 50/60HZ, 10A
Motion system	
Maximum roll angle	±23°
Maximum roll velocity	46°/s (115VAC operation)
Maximum pitch angle	±15°
Maximum pitch velocity	30°/s (115VAC operation)
Unit weight	
Base simulator, single screen variant	256 kg (564 lbs)
Base simulator, triple screen variant	210 kg (463 lbs)
Screen stands	208 kg (459 lbs)
Front and side consoles weight	
Left console	28 kg (62 lbs)
Right console	28 kg (62 lbs)
Steering wheel assembly	40 kg (88 lbs)
·	- '

Simulator

Model	KCS60 Series
Operating temperature	10 °C to 35 °C (50 °F to 77 °F)
Operating humidity	20% to 80%, non-condensing
Storage temperature	-20 °C to 45 °C (-4 °F to 113 °F)
Storage humidity	5% to 95%, non-condensing

Computer

0.26 G at 5-350 Hz for 2 minutes
1.54 Grms random vibration at 10-250 Hz for 15 minutes
1 shock pulse of 41 G for up to 2 ms
6 shock pulses of 71 G for up to 2 ms
-16m to 3,048m (-50 ft. to 10,000 ft.)
-16m to 10,600m (-50 ft. to 35,000 ft.)
10% per hour, operational and non-operational conditions

Power supply

Configuration	Single-phase
Voltage rating	115V AC, 50/60Hz, 20A
	230V AC 50/60HZ 10A

Unit weight

S	imulator computer	12 kg
	Consoles and steering wheel nounts	9.5 kg
Т	ouch screen	1.5 kg
Р	eripherals & Cables	4 kg
Т	ransport case (Empty)	14 kg

Front and side consoles weight

Left console + arm rest	12 kg
Right console	9.5 kg
Steering wheel	14 kg
Floor pedal	11.5 kg
Transport cases	30 kg

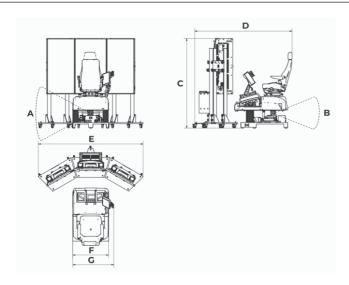
KCS600 dimensions and weights

Race		mi	1		۰
Base	- OI	mu	а	w	

	Α	Maximum Roll angle:		±23°
		Maximum Roll velocity:	46°	/s (115VAC
_				operation)
	В	Maximum Pitch angle:		±15°
		Maximum Roll velocity:	30°	/s (115VAC
				operation)
	F	Width (base)		800 mm
Ξ	G	Width (assembled operator unit)		916 mm

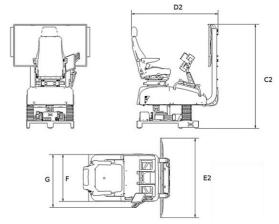
3 screen variant, portrait

С	Height	2005 mm
D	Length	2175 mm
Е	Width	2342 mm



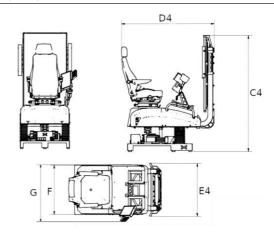
1 screen variant, landscape

C2	Height	1767 mm
D2	Length	1473 mm
E2	Width (screen)	1348 mm



1 screen variant, portrait

C4	Height	1883 mm
D4	Length	1500 mm
E4	Width (screen)	860 mm



Your Komatsu partner:



Shiodome Building, Kaigan 1-2-20, Minato-ku, Tokyo, 105-8316 Japan

https://home.komatsu/en/ https://komatsusimulators.com/ E-mail: JP00MB_Simulator@global.komatsu

